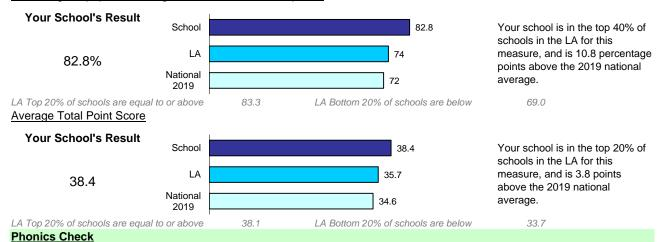
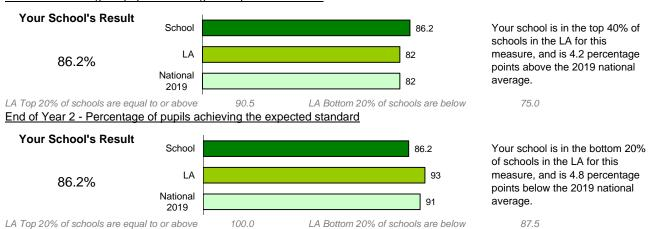
Headline Performance Report 2019 Haddenham Infant School

Early Years Foundation Stage Results

Percentage of pupils achieving a Good Level of Development



Year 1 - Percentage of pupils achieving the expected standard

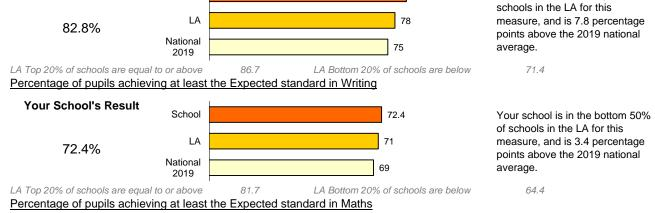


Key Stage 1

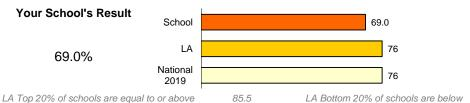
Your School's Result

Percentage of pupils achieving at least the Expected standard in Reading

School



82 R



Your schools is in the bottom 40% of schools in the LA for this measure, and is 7 percentage points below the 2019 national average.

Your school is in the top 40% of

68.8