# **Phonics Information Meeting**



### 'the most effective way of teaching young children to read.'

DFE Reading: the next steps Supporting higher standards in schools March 2015



### Can make a huge difference!

## Definitions

Letter(s) represent a <u>sound (phoneme)</u> t ai igh A sound can be represented by more than one letter and more than one spelling s, se, c, sc and ce as in sun, mouse, city, science

### Digraph- 2 letters 1 sound

оа	ai	or		
Trigraph- 3 letters 1 sound				
air	ure	igh		
Split digraph-				

o\_e a\_e i\_e

### Sequence of teaching

Introduction: Learning objective and success criteria

**Revisit and review** 

Teach

Practise


Apply

Assess learning against criteria

We follow Letters and Sounds as an approach to phonics. Teaching of phonics progresses through 6 phases.

Phase 1- listening to sounds, rhyming,

Phase 2- initial sounds

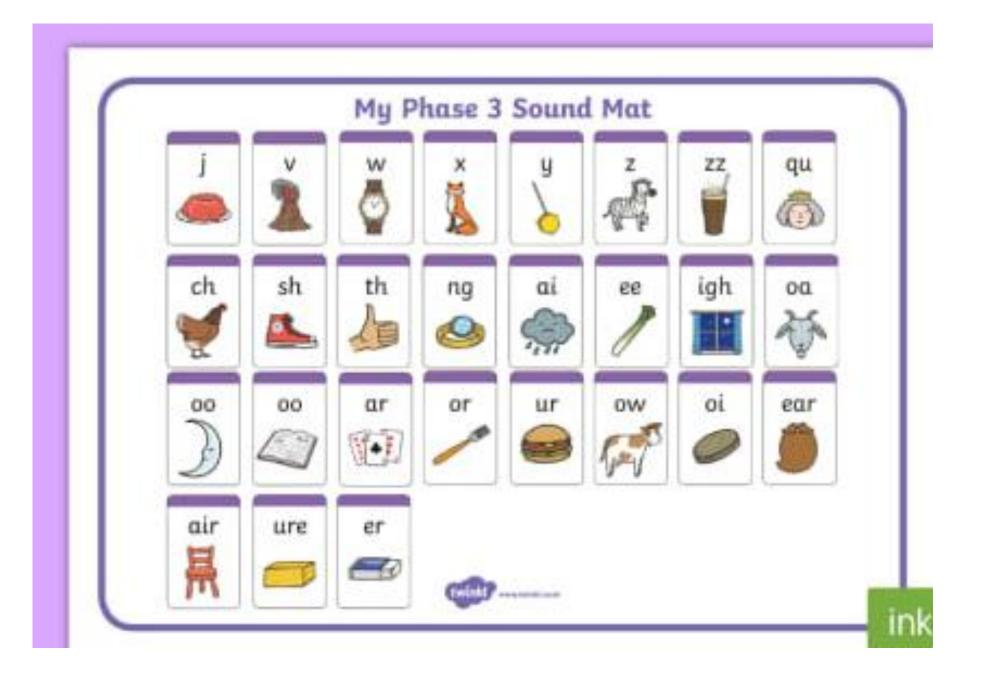


## Pronouncing the phonemes



https://www.oxfordowl.co.uk/forhome/reading/phonics-made-easy/

Long: f l m n r s sh v th z Bouncy: c p t ch h b d g w qu y



### Phase 4 Sounds ft nd thr nk a st st sk nt mp . 1 -See 2 (Autor) laski Lk O pt in the IP S str lt tw sk SP, 冊 đ hair tamp. nch P. dr \*to st str 1 9' tr A and the second pl đ fr ser I ...... ft gl P SM pr # 14,50 100 $I_{Sec}$ pingent. plate



Tricky Words said have like SO do some little come one were there what when out


1

### Phase 5

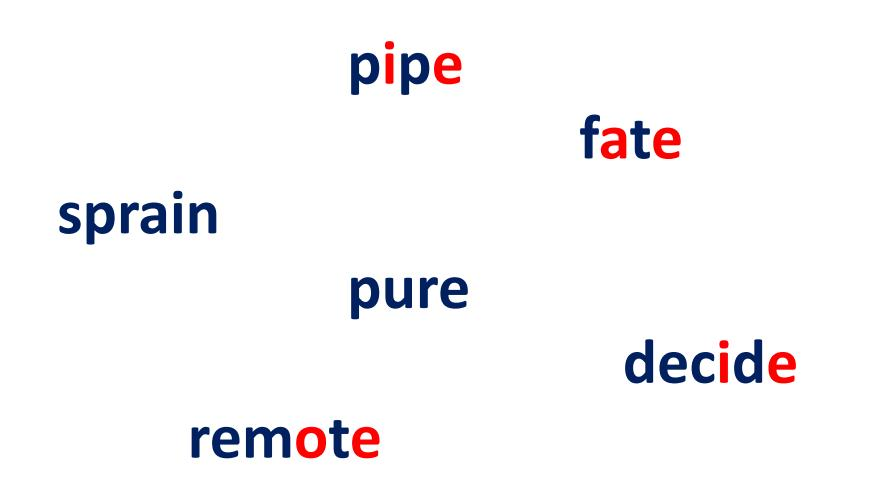
ay, ou, ie, ea, oy, ir, ue, aw, wh, ph, ew, oe, au

- Split digraphs.
- Alternative pronunciations of graphemes
- Alternative spelling of phonemes
- Reading and spelling new 'tricky' words

### Phase 5



# Which are the split digraphs? pipe fate sprain pure decide remote



Phase 5 also looks at alternative spellings e.g.

- ie = chief pie
- c = cat race
- ear = hear pear ow= owl snow

**Phase 6:** Looks at verb tenses, prefixes and suffixes How the spelling of the root word might be changed.

happy	=	happiness
cry =		cried
place =		misplace
hop =		hopping
tidy =		untidy

## Phonics Screening Check

Year 1 National Phonics Screening Check.

All children in year 1 will take the check. It usually takes place in June.

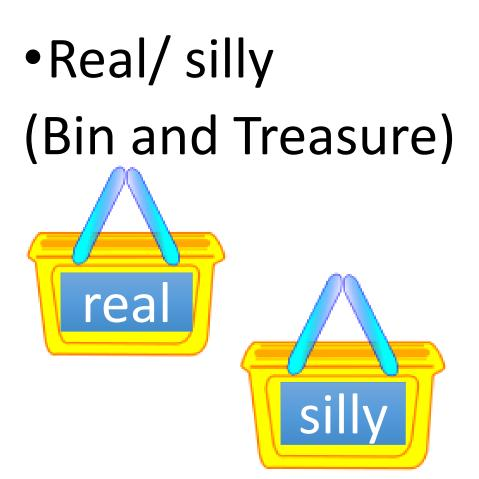
https://www.youtube.com/watch?v=IPJ\_ZEBh1Bk






There are some free games you can select which phase your child is learning and then choose a game. You can choose a specific sound to practise if you wish.

This could be a part of your reading a night. Or if there is a sound they have found tricky in their reading book you could go over this together on Phonicsplay. Fun games we play in our phonics lessons-



Stop and Scribble




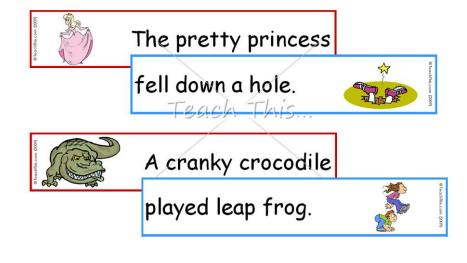
Yes or no questions
Can a dog bark?
Do you like to eat frogs?
Silly Sentences

### **Running Dictation**



### Word investigation





C tell me and i'll forget, show me and i may remeber, involve me and i learn. - Benjamin Franklin